6038





Type 6038 can be combined with...

 Type 2508
 Type 2508

Cable plug



The Type 6038 valve is a 2/2-way solenoid valve with direct acting switching character, closed by spring force. It is pressure-relieved and switches without differential pressure.

The magnetic core is linked to the seat tube. When the magnetic core is activated, a drilled hole is opened up by a pre-stroke. The core area within the valve is relieved of pressure, and the valve is opened through magnetic force. In the inactive state, the valve is closed by a pressure spring. In doing this, the closing force of the spring is assisted by the pressure of the medium on the magnetic core.

Caution waterhammer danger!

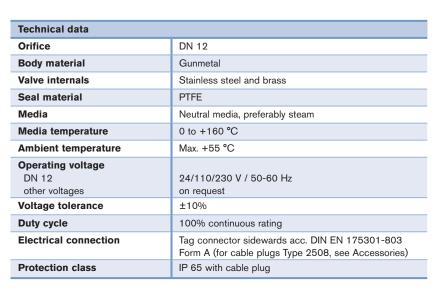
The valves switch very quickly. If liquid media is used with high differential pressures, high pressure peaks (waterhammer) can occur.



- Piston-operated valve with pressure relief
- Switches without differential pressure
- For neutral media and steam
- Temperatures up to +160 °C
- Fast switching



ASI cable plug Dosing control



6038



Technical data

Orifice [mm]	Port connection [inch]	Kv value water (m3/h)	Pressure range [bar] ¹⁾	Power con	sumption	Response	Weight	
				Inrush [VA]	Hold [VA/W]	Opening [ms]	Closing [ms]	[kg]
12	G 3/8, G 1/2	2.2	0-10	106	38/18	20	60	0.9

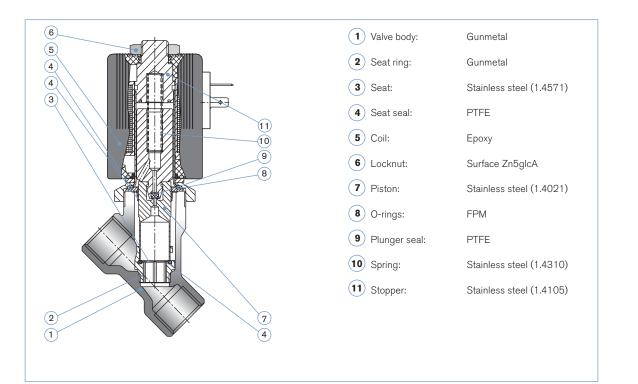
• Kv value [m³/h]: Flow rate value for water, measured at +20 °C, 1 bar¹) Pressure at valve inlet and 1 bar pressure difference

• Response times [ms]: Measures at valve outlet at 6 bar¹⁾ and +20 °C acc. to ISO 12238

Opening: Pressure build up 0 ... 90 %

Closing: Pressure relief 100 ... 10 %

Materials





Ordering chart for valves (other versions on request)

All valves with gunmetal body, supplied without cable plug (see Accessories)

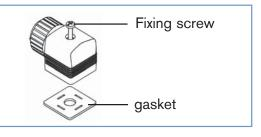
Circuit function	Orifice [mm]	Kv value water [m3/h]	Pressure range [bar]	Port connection	Seal material	Voltage/ frequency [V/Hz]	ltem no.
A 2/2-way valve	12	2.2	0-10	G 3/8	PTFE	024/50-60	140 427
NC						110/50-60	140 428
						230/50-60	140 429
				G 1/2	PTFE	024/50-60	140 430
						110/50-60	140 431
						230/50-60	140 432

Ordering chart for valves (cable plug Type 2508 acc. DIN EN 175301-803 Form A)

The delivery of a cable plug includes the flat seal and the fixing screw (galvanised and chrome-plated): In the case of stainless steel valves, we recommend a cable plug with a stainless steel screw (see ordering chart, without circuitry)

Cable plug Type 2508

Circuitry version	Voltage	ltem no.						
Without circuitry, standard	0-250 V AC/DC	008 376						
Without circuitry, SS screw	0-250 V AC/DC	132 445						
Without circuitry, silicone seal 1)	0-250 V AC/DC	131 874						
With LED	12-24 V AC/DC	008 360						
With LED and varistor	12-24 V AC/DC	008 367						
With LED	200-240 V AC/DC	008 362						
With LED and varistor	200-240 V AC/DC	008 369						
Further versions please see Datasheet Type 2508								

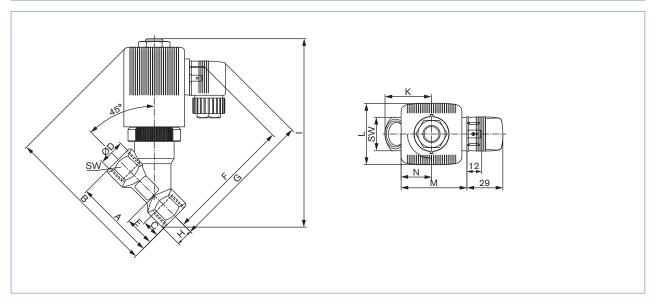


¹⁾ Silicone seal for higher temperatures; otherwise NBR flat seal

6038



Dimensions [mm]



Orifice [mm]	Ø D port conn. [inch]	C thread depth [mm]	A [mm]	B [mm]	E [mm]	F [mm]	G [mm]	H [mm]	l [mm]	К [mm]	L [mm]	M [mm]	N [mm]	SW [mm]
12	G 3/8	12	65	124.5	24	102	116	13.5	152	37.5	49	53	24.5	27
12	G 1/2	14	65	124.5	24	102	116	13.5	152	37.5	49	53	24.5	27

In case of special application conditions, please consult for advice.

Subject to alteration. © Christian Bürkert GmbH & Co. KG

www.burkert.com

1306/3_EU-en_00891739